Agile Planning, Tracking and Project Management Boot Camp

XP Agile Universe Conference

Calgary, Alberta, Canada August 15, 2004



XP Agile Universe
August 15-18, 2004
Calgary, Alberta, Canada
www.xpunlverse.com

Your Instructor

Paul Hodgetts


- Founder and CEO of Agile Logic
- Team coach, trainer, consultant, developer
- 21 years overall, 4½ years agile experience
- Contributing author (Extreme Programming Perspectives)
- Presenter at conferences (ADC, XPAU, JavaOne)
- Agile Alliance Program Director
- Member of CSUF agile advisory board
- Contact info: www.agilelogic.com phodgetts@agilelogic.com







Why Is Agile Project Management Hot?













aming

Kent Beck

Marin Fowler

This Tutorial

- Looks at agile development from a project manager's perspective
- Information useful to understanding how to do project management for an agile project
- Exercises to help gain a feel for some of the concepts and practices





The Plan

- Agile Project Management Concepts
- The Agile Project Community
- Three Views of an Agile Project
- "Managing" the Project





Agile Project Management Concepts

- What Is Agility?
- What Benefits Are We Trying to Gain from an Agile Approach?
- What Makes Agile Project Management Different?
- The Agile Process Landscape





What Is an "Agile" Process?

- According to the Merriam-Webster on-line dictionary "agile" means:
 - "1: marked by ready ability to move with quick easy grace;"
 - "2: having a quick resourceful and adaptable character."
- In agile software development, "agile" tends to mean "the ability to respond to change."





Change in Projects

- Changes in Requirements and Priorities
- Changes from Technology and Tools
- Changes from People
- Changes from the Inherent Complexity of Software





Changes in Requirements and Priorities

- Stakeholders learn from the solution
 - Learn what their true needs are
 - Learn how to better communicate their needs
- Business environment and conditions change
- Business processes are re-engineered





Changes from Technology and Tools

- We are often learning new things on the fly
- Actual capabilities may vary from expectations
- Combinations create compatibility issues
- New versions are released





Changes from People

- Team composition changes over time
- Team interactions are complex
- Individual behavior can be unpredictable







Changes from the Inherent Complexity of Software

- Network of dependencies is very large
- Solutions need recursive feedback and validation
- Difficult to predict activities and dependencies





Agile Project Management Concepts

- What Is Agility?
- What Benefits Are We Trying to Gain from an Agile Approach?
- What Makes Agile Project Management Different?
- The Agile Process Landscape





What Are We Trying to Gain With an Agile Process?

- Respond to change and leverage learning
- Deliver the highest business value (ROI)
- Decrease time-to-delivery
- Increase productivity and efficiency
- Produce better quality solutions
- Create a more fulfilling development culture





Agile Project Management Concepts

- What Is Agility?
- What Benefits Are We Trying to Gain from an Agile Approach?
- What Makes Agile Project Management Different?
- The Agile Process Landscape





What's Really Different About Managing an Agile Process?

- Iterative and incremental
- Parallel and concurrent, not phased
- Planned around deliverables, not activities
- Dynamic project balancing via scope adjustments
- Heavy emphasis on collaboration
- Management by facilitation





Iterative and Incremental

Iterative

- Repeatedly executing nested process cycles
- Iterations provide synchronizing points
- Iterations provide feedback points

Incremental

- System is built in progressive stages
- Iterations add features and refinements
- Each increment is a working system





Phased vs. Concurrent Activities

Phased Approach

- Gathers similar activity types together
- Preference towards serial completion
- Ultimate in phased approach is waterfall

Concurrent and Parallel

- Activities occur opportunistically
- Activities of all types happening at same time
- Partial completion considered the norm



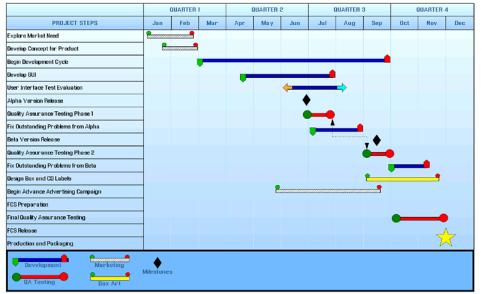


"Predictive" Planning

- Creation of comprehensive activity-based plans
- Execution of defined activities to follow plan
- Management by controlling activities to

conform to plan

Project Development Schedule







"Agile" Planning

- Creation of prioritized set of deliverables
- Opportunistic execution of activities to create deliverables
- Management via feedback and adaptation

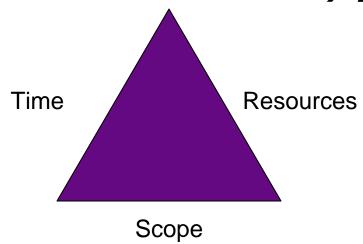






The "Classic Trio" of Software Development

- Resources
- Time
- Scope
- Must be in balance for a healthy project







The Resource Variable

- Staffing is usually the least effective variable to adjust.
 - Staffing increases have long lead times.
 - Increased intensity has diminishing returns.
 - Team culture requires some degree of stability.
- Tools and technology can provide benefits.
 - Effective tools provide continuing benefits.
 - Front-end costs need to be carefully amortized.
 - The wrong tools and technology increase friction.





The Time Variable

- Can be the most painful variable to adjust
 - Early commitments are usually date-based.
 - Target dates are often the most important objective.
 - Within a date boundary, there's only so much time.







The Scope Variable

- Can be the most effective variable to adjust
 - Can adjust scope breadth what's included.
 - Can adjust scope depth refinement.
 - Partial scope can often generate immediate returns.
 - It is often preferable to reach a date with partial scope completely finished, rather than complete scope partially finished.





Project Balance in an Agile Process

- Sustainable resource management
 - Stable teams
 - Steady pace
 - Favor high ROI tools and technology
- Fixed time management
 - Time-boxed development cycles
- Adaptive scope management
 - Feedback-based scope adjustments





"Heroic" vs. "Collaborative"

- Heroic development emphasizes individuals
 - Activities assigned to individuals
 - Project results heavily dependent on individual performance
 - Increases "keyhole" risks
- Collaborative development emphasizes teams
 - Teams self-organize activities to meet goals
 - Teams leverage diverse skills
 - Teams mitigate keyhole risks







Management by Facilitation

- Command and Control Strategy
 - Decisions made by central authorities
 - Activities delegated
 - Manager controls activities
- Facilitation and Empowerment Strategy
 - Decisions made by those with the most info
 - Activities accepted
 - Team self-manages and adapts
 - Organization ensures supportive environment





Agile Project Management Concepts

- What Is Agility?
- What Benefits Are We Trying to Gain from an Agile Approach?
- What Makes Agile Project Management Different?
- The Agile Process Landscape





The World of Agile Processes

- Extreme Programming (XP)
- Feature-Driven Development (FDD)
- DSDM (Dynamic System Development Method)
- Scrum
- Crystal Family of Processes, e.g. Crystal Clear
- Lean Software Development
- Adaptive Software Development (ASD)
- Others: Agile UP/RUP, Evo, Win-Win Spiral





The Agile Alliance

- 2001 representatives from agile processes meet in Snowbird, Utah.
- Agreed on a "manifesto" of values and principles:
 - Individuals and interactions over processes and tools
 - Working software over comprehensive documentation
 - Customer collaboration over contract negotiation
 - Responding to change over following a plan
- "That is, while there value in the items on the right, we value the items on the left more."





The Plan

- Agile Project Management Concepts
- **⇒** The Agile Project Community
- Three Views of an Agile Project
- "Managing" the Project





The Project Community

- The "Business" or "Customer" or "Product Owner" role
- The "Developer" role
- The "Manager" role
- Emphasis on a "Whole Team" approach
 - While each role represents certain interests and is perhaps assigned accountability for certain aspects of the project, the team as a whole maintains interest in and responsibility for the overall project.





Business / Customer Role

- Brings to the table:
 - Understanding of the business and product needs
 - Specific definitions of features (requirements, scope)
 - Priorities
 - The ability to accept the product
- Speaks as a single voice to team
- Is likely to be multiple stakeholder types
- Is likely to have a multiplicity of stakeholders
- Stakeholders may be represented by proxies





Business / Customer Role

Potential members:

- Product Managers
- Marketing, Sales
- Business Analysts
- Quality Assurance (acceptance testing)
- End Users, Their Managers
- Business/System Operations
- Others when acting as a stakeholder





Developer Role

- Brings to the table:
 - Ability to create and communicate solutions
 - Cost estimations and explaining trade-offs
 - Delivering usable functionality that meets requirements and priorities
- Ideal is a group of wide-ranging generalists
- Likely to consist of specialists to some degree
- "Generalizing specialists" preferred





Developer Role

Potential members:

- Programmers
- Architects and Designers
- Technical Leads
- Interface Architects/UI Designers
- Database Designers and DBAs
- Operations and Network Designers





Manager Role

Brings to the table:

- Defines overall organizational goals
- Interfaces with organizational entities (status)
- Environmental support (facilities, equipment)
- Cultural support (organizational values)
- Personnel administration (reviews, hiring, etc.)
- Business administration (budgets, etc.)





Manager Role

Potential members:

- Owners, Shareholders
- Board of Directors
- Executive Management
- Project Management
- Technical Management, Administrative Management
- Process (Quality and Process Engineering)





The Plan

- Agile Project Management Concepts
- The Agile Project Community
- Three Views of an Agile Project
- "Managing" the Project





Three Views of an Agile Project

- Work Products
- Cycles
- Timeline of Events





The Work Product Structure of Agile Development

- Incremental Building Blocks
 - Business Objectives
 - Projects and Products
 - Feature Sets
 - Sagas and Stories
 - Technical Work Units (Tasks)
 - Technical Integrations
- Traceability through the Deliverables





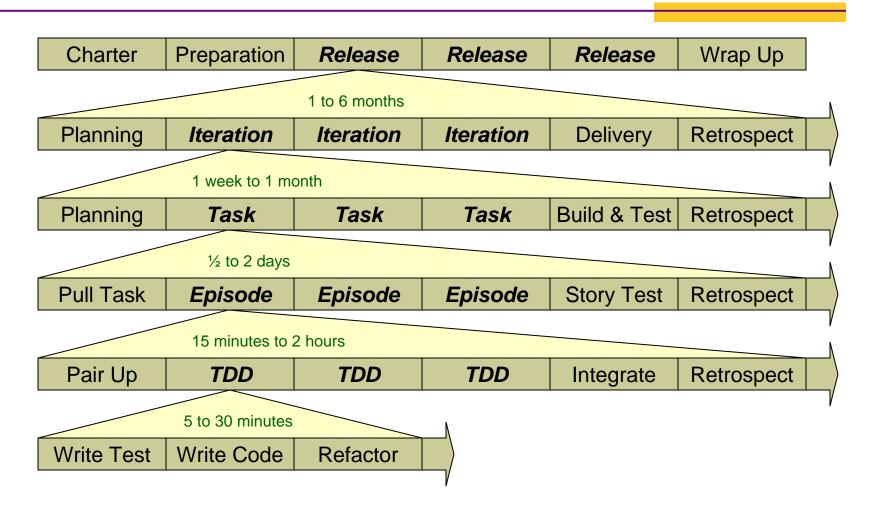
The Cycles of Agile Development

- Project Cycle
- Release Cycle
- Iteration Cycle
- Task Cycle
- Episode Cycle
- Forward-Driving Activities
- Resolution Increases
- Feedback through the Cycles





The Cycles of Agile Development







The Project Cycle

- Chartering
- Preparation
- Release Delivery...





Chartering the Project

Elements of a Charter

- Defines the overall mission
- Defines specific, testable goals "business stories"
- Defines schedule constraints
- Defines available resources and limits
- Defines the project community, roles and accountability





Developing Product Strategies

- Not a formulaic operation requires some leg work
- Based on product development best practices
 - Market research
 - Competitive analysis
 - Customer feedback





Exercise

- Congo.com is a new on-line retailer of technical books. They need to establish themselves against the other river.
- Write a charter for Congo's new project.
 - What strategies could they use to break into the market?
 - How can we express those as business stories?
 - Constraints, resources, team at your discretion.





Developing Feature Sets

- Canonical XP is incremental and just-in-time
 - Need a car... A convertible... A red one... With under 15,000 miles...
 - We tend to ask for the highest values parts first
- But some forces favor more up-front work
 - Highest value nuggets not obvious
 - Larger plans required for funding
 - Contracts specify "fixed" scope





Exercise

■ Given Congo's charter and strategy, develop a list of candidate feature sets and features that would implement the charter and strategy.





Preparing Requirements

- Use best practices use cases
- But don't over-do it
 - Cockburn's lighter-weight format
 - Constantine's essential use cases
- Overall use cases useful for generating a shared mental model
- Fill in detail as incrementally as possible





Use Cases vs. User Stories

- A story is not a use case, a use case is not a story
- A use case defines functional requirements in total
- Defines breadth and depth of system behavior
- Additional non-functional requirements often needed
- A story defines a piece of system capability to be implemented
- Stories as change requests add, modify or remove capability





Generating Stories from Use Cases

- The overall set of use cases is the quilt
- The stories are the patches that are incrementally sewn together to fill it in
- Story scope what use case(s) are being asked for?
- Story breadth what use case scenarios are being asked for?
- Story depth what level of completion is being asked for?





- Overall set of use cases for shopping cart system:
 - Customer Views Catalog
 - Customer Adds Book to Shopping Cart
 - Customer Checks Out Order
 - Warehouse Clerk Enters New Shipment Received
 - Customer Service Rep Checks Shipping Status





Single Use Case in More Detail:

- Customer Checks Out Order, Card Accepted, Card Type X
 - Step 1
 - Step 2...
 - Calculate Discount
 - Calculate Tax
 - Authorize Payment
 - More Steps...
- Customer Checks Out Order, Card Denied, Card Type X
- Customer Checks Out Order, Card Accepted, Card Type Y





- **Example** of a story that maps to use case:
 - "Implement the Customer Checkout use case. Handle only the card accepted, card type X scenario. Don't worry about sales tax or discount calculations at this point."





Example of a cross-cutting story

"Implement sales tax calculations. Sales tax calculations are needed in these use cases: Review Shopping Cart, User Checkout, Admin Review Order. Handle only a single fixed sales tax rate at this point - don't worry about state tax tables."





Why Would We Go Though All This?

- Good stories are the essential building blocks of release plans
- Increase the value of the software
 - Scope the highest priority stories to the core business value
 - "Minimal Marketable Feature" MMF
 - Early delivery of MMFs
 - Accelerates break-even on the project
 - Increases the Net Present Value (NPV) of the project





The Release Cycle

- Release Planning
- Delivering Iterations...
- Release Delivery
- Release Retrospective





Release Planning

- Presenting Stories
- Estimating Stories
- Estimating Velocity
- Story Selection and Prioritization
- Create the Plan





Presenting Stories

- Stories are discussed and understood (analysis)
- Developers determine overall technical approach (architecture and design)





Estimating Stories

- For a release plan, goal is to relatively quickly sort the stories into groupings of coarsergrained sizes.
- We're not trying to calculate effort to any degree of precision.





Story Estimate Sizes

- Story estimates are probabilities
- Choose estimate "bucket" sizes, e.g. 1, 2, 3, 5, 8
- Small stories implement the "small batch size" principal
- Smaller stories allow more of the team capacity to be used
- Smaller stories have less chance of catastrophic overruns
- Suggest limiting max size to one-half an iteration





Estimating Stories using Relative Estimates

- Choose an "average" sized story
- Assign a mid-range value to it
- Compare each remaining story against it
- Assign a relative value to each
- Can break team away from being too precise





Estimating Stories using Ideal Days

- Developers determine uninterrupted time to complete
- Can lead to issues due to perceived precision
- Whose ideal day is it?
- If team systemically over- or under-estimates, ideal day estimates can turn into relative estimates
- Can give the team a reference point





Estimating Issues

- Estimates require:
 - Sufficient level of definition
 - Ability to understand technical issues
- Encourage team to talk through the issues
- Not enough level of definition
 - Table the story
 - Have the customer bring it back when ready
- Insufficient understanding
 - Table the story
 - Spin off an investigative task to address (spike)





Estimating Velocity

- When using relative estimates, just have to guess on the first one and then employ feedback
- When using ideal days, take number of developers X iteration length X an overhead factor (usually .4 to .8)
- Optionally, take number of work streams (pairs) X iteration length X a lower overhead factor





Create the Plan

- Story selection and prioritization
 - Highest value stories favored
 - Release objectives and themes considered
- Choose a target release date
 - May be contingent on a minimal scope delivery
- Arrange stories into probable iterations
 - Based on prioritization





Sample (and Simple) Release Plan

Story	Priority	Estimate
User browses product category list	M	2.0
User selects & browses product category	M	2.0
User views product details	M	1.0
User adds product to shopping cart	M	1.0
User views shopping cart	M	1.0
User starts check out, reviews order	M	1.0
·	M	1.0
User enters shipping info		
User pays by credit card - simple case	M	2.0
User enters separate billing address	S	1.0
System validates payment with service	M	3.0
System save user profile for later order	S	2.0
User enters CV number	S	1.0
System displays order summary	S	1.0
User searches for product key words	S	3.0





Release Re-estimation

- Customer refines the product strategy
- Business needs may change
- Stories added or modified
- Team learns about non-systemic over- or under-estimation, e.g. on all rules engine work
- Try to schedule on an iteration boundary





The Iteration Cycle

- Iteration Planning
- Delivering Tasks...
- Iteration Delivery
- Iteration Retrospective





Iteration Planning

- Estimating velocity
- Presenting Stories
- Task Breakdowns
- Task Estimating, or Not
- Task Sign-Ups, or Not





Estimating velocity

- The first iteration uses the release planning velocity
- Subsequent iterations use a "yesterday's" weather velocity
 - Could be exactly the same as last iteration
 - Could be a moving average (3 or 5)
 - Could be modified based on known factors (vacations, etc.)
- Always make sure the team can commit to the velocity





Presenting Stories

- Stories selected may deviate from original release plan
 - Actual progress may be different
 - May need to consider specialized resources
- Stories are discussed in greater detail (analysis)
- Developers determine mid-level technical approach (design)





Task Breakdowns

- Developers create a task list for each story
- Tasks are technical tasks
- Vertical slices preferred over horizontal slices
- Sometimes technologies and specialties drive tasks





Task Estimating, or Not

- Some teams also estimate tasks in ideal hours
- Can provide feedback on accuracy of story estimates





Task Sign-Ups, or Not

- Some teams sign up for tasks at planning time
 - Maintains developer and estimate relationship
 - Go around the team, each developer signs up for a task and places their estimate on it
- Others pull tasks on an as-needed basis
 - Allows resources to more opportunistically work on tasks
 - Estimates can be collective or at pull time





Sample Iteration Plan

```
Iteration 1.3
  [ System validates payment with service 3.0 (3.5)
      Format payment request XML 0.5
     B' Connect & send command to service 15 10
     ☐ Recene & parse response 10
     [ Save payment result 0.5
[ System saves wer profile for later order 2.0 (1.25)
    I User profile domain object and schema 0.5
    [ Create user profile on first order 0.5
    [] Update user profile on subsequent orders 0.25
[ Check out new Hibernate yersion 0.5
                                Target Velocity = 5.0 (5.25)
```



Iteration Recovery

- Iteration stability buffers the team against too much change
- Short iterations enable the buffer to remain intact
- Sometimes the set of stories for the iteration must change
- Gather the team for a short planning discussion
- If possible, adjust the iteration plan and continue
- If necessary, abort the iteration and start a new one





The Task Cycle

- Pulling a Task
 - A free developer chooses next available task
 - Consideration for priorities
 - Task-level dependencies likely
- Delivering Episodes...
- Task Delivery
 - Tested and integrated
- Story Delivery
 - Story passes customer acceptance tests
- Task Retrospective





The Episode Cycle

Getting Ready

- Pair Programming
- Verify understanding (analysis)
- Determine detailed technical approach (design)
- Fine-Grained Development
 - Test-Driven Development
- Integration
 - Changes must pass tests
 - Changes added to the shared artifacts
- Episode Retrospective





Exercise

- The provided table of stories represents the raw materials for release and iteration plans.
- Consider only priority and size. How would you arrange them to produce the "best" overall plan?
- Now consider feature sets. Any changes?
- Now consider dependencies. What changed?
- Now consider specializations. What changed?





The Timeline of Agile Development

- Release Events
- Iteration Events
- Releases and Iterations synchronized to time
- Daily Events
- Tasks and Episodes not synchronized to time





Release Events

- Project chartered and approved
- Stories ready for release planning
- Ready to start iterations
- All acceptance tests pass for the release
- Release deployed to end users





Iteration Events

- Time box begins
- Ready to start task development
- System is built and new stories pass acceptance tests
- Iteration time box ends





Daily Events

- Basic Stand-Up Protocol Status, Plans, Needs
- Dynamic Daily Task Planning
- Tips for Running Effective Stand-Up Meetings





The Plan

- Agile Project Management Concepts
- The Agile Project Community
- Three Views of an Agile Project
- "Managing" the Project





"Managing" the Project

- Project management shifts to:
 - Gathering information
 - Facilitating communication
 - Pointing things out
- Feedback and Metrics
- Tracking and Reporting
- Diagnosing





Feedback and Metrics

- Objective feedback
 - Data gathered
 - Current state of artifacts
- Subjective feedback
 - Retrospective comments
 - What's not said





Some Essential Metrics

- Amount of work for the release/iteration
 - Measured in count of story estimates
- Amount of work completed
 - Measured in count of story estimates
 - Make sure the story is really complete
- Velocity
 - Measure in story points per iteration





Other Useful Metrics

Estimate accuracy

- Comparison of actuals to estimates
- Correlations to feature type, technology, etc.
- Actual cost of features
 - Developer time to produce story points
- Quality
 - Defects found at various testing points
- Progress towards business objectives
 - Portion of feature sets and strategies completed





Other Useful Metrics

- Metrics to encourage specific practices
 - Measuring number of unit tests over time
- Code size and quality
 - Measuring number of things over time
 - Measuring complexity/dependencies over time
- Value stream for features sets and features
 - How long before value is realized?
 - What happens to it along the way?





Tracking

- Leverage the process flow for tracking points
 - Completion of cycles, key events
- Collect data in small increments
 - Avoid recreating history
- Use lightweight mechanisms
 - Collect raw data
 - Offload compiling data from the team
- Use retrospectives for subjective information





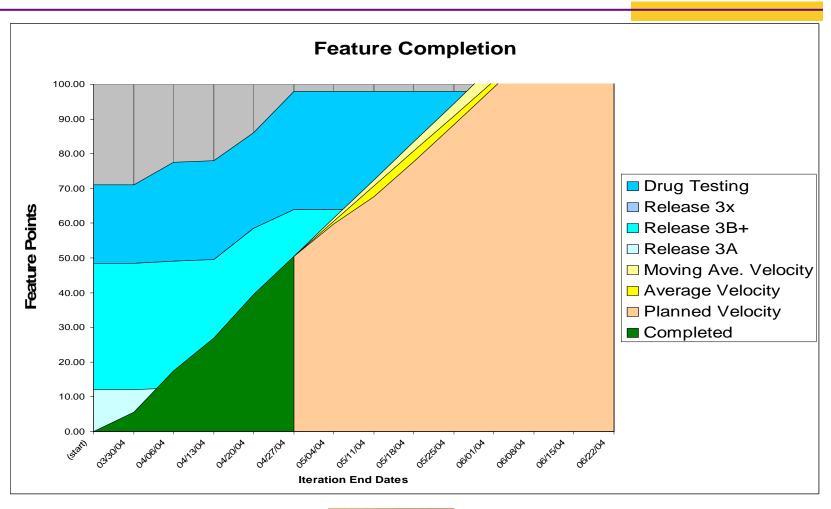
Reporting

- Leverage the natural project artifacts for reporting
 - Plans and tracking data
 - Reformat for outside consumption if needed
- Keep reports simple and direct
 - Visual reporting charts and graphs
- Make reporting accessible and unavoidable
 - Big Visible Charts
 - Project Dashboard





Sample Burn-Up Chart





Diagnosing a Project

- Leverage retrospectives
- Focus on meaningful issues
 - Look for unexpected or large variances
 - Correlate improvements to ability to deliver
- Strive for continuous improvement
 - Target something, however small, each iteration
 - Kind of like refactoring the process





Retrospectives

- Retrospectives ask:
 - What went well, what didn't?
 - What things do we want to keep doing?
 - What things do we want to change?
- Capture retrospective results
 - Summarize and keep visible to the team
- Create targets for action
- Each retrospective, follow up on prior targets





Completion Criteria

- We want to ensure we are *really* complete
 - Acceptance tests must pass
 - Resulting artifacts meet "goodness" criteria
 - The system is fully built and integrated
- Partial completion produces "debt"
 - Often hidden work that still needs to be done
 - Payoff of principal will add stories/tasks
 - Often debt carries interest that affects velocity
- Watch for signs of debt in your project





Other "Process Smells"

- Chronically missed estimates
- Deferred activities, not ready to move forward
- Artifacts that no one consumes
- Artifacts that sit around too long
- Extras in feature implementations
- Inability to focus on task at hand
- Idle people looking for work or waiting
- Friction, extra effort





More "Official" Things

- Agile processes can be sufficiently "disciplined" and "defined"
- May need additional formality and ceremony
- Agile cycles can be wrapped in Six Sigma
- Agile teams could be at least CMM level 3
- PMI/PMBOK does not seem agile-compatible
 - PMI emphasizes activity plan conformance
 - Agile emphasizes work state management
 - PMBOK adopting iterative/incremental?





Retrospective





Thank You for Attending! Enjoy the Conference!



